1981 Assembly Bill 1133

Date published: March 31, 1982

CHAPTER 155, Laws of 1981

AN ACT to repeal 3.06 (3) and (7) and 3.08 (2) and (4); to renumber 3.06 (4), (5), (6) and (8) and 3.08 (3); and to amend 3.06 (1) and 3.08 (1) of the statutes, relating to changing the boundary line between the 6th and 8th congressional districts.

The people of the state of Wisconsin, represented in senate and assembly, do enact as follows:

SECTION 1. 3.06 (1) of the statutes, as affected by chapter 154, laws of 1981, is amended to read:

3.06 (1) WHOLE COUNTIES. The counties of Calumet, Green Lake, Manitowoc, Marquette, Monroe, Waupaca, Waushara and Winnebago.

CHAPTER 155 964

SECTION 2. 3.06 (3) and (7) of the statutes, as affected by chapter 154, laws of 1981, are repealed.

SECTION 2m. 3.06 (4), (5), (6) and (8) of the statutes, as affected by chapter 154, laws of 1981, are renumbered 3.06 (3), (4), (5) and (6), respectively.

SECTION 3. 3.08 (1) of the statutes, as affected by chapter 154, laws of 1981, is amended to read:

3.08 (1) Whole counties. The counties of <u>Brown</u>, Door, Florence, Forest, Kewaunee, Langlade, Marinette, Menominee, Oconto, Outagamie, Shawano and Vilas.

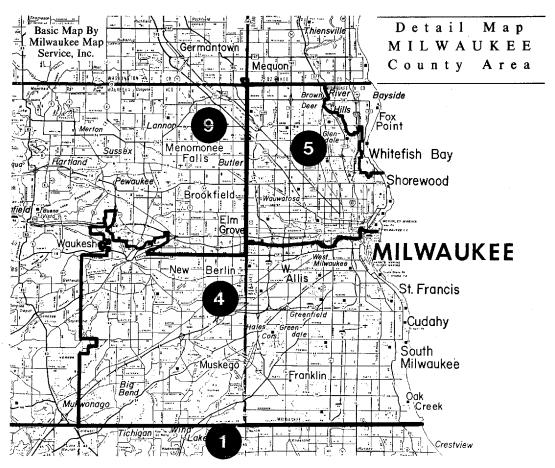
SECTION 4. 3.08 (2) and (4) of the statutes, as affected by chapter 154, laws of 1981, are repealed.

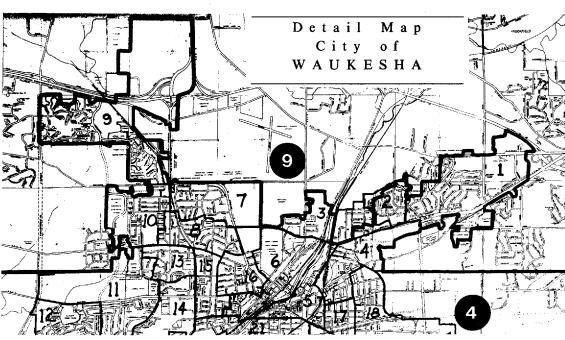
SECTION 5. 3.08 (3) of the statutes, as affected by chapter 154, laws of 1981, is renumbered 3.08 (2).

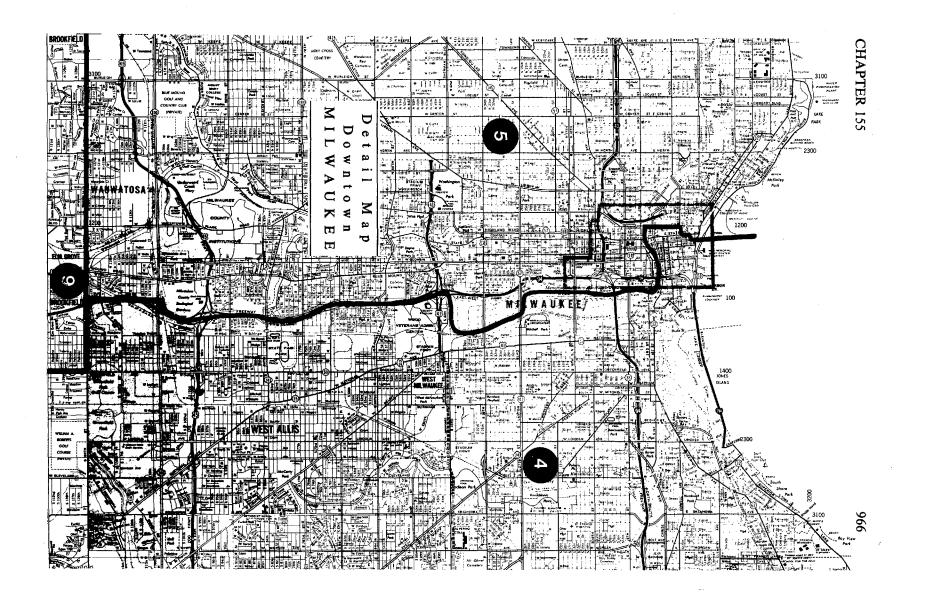
Appendix: Maps and Population StatisticsMarch 23, 1982

Congr.	1970	1980 Pop.* of 1970 Dist.			CDs in Chap. 155, Laws of 1981		
District	Population	1980 Pop.*	Deviation	Percent	1980 Pop.*	Deviation	Percent
State	4,417,933	4,705,767		· · · · · · · · · · · · · · · · · · ·	4,705,767		
CD-1	490,817	515,298	- 7,565	- 1.45	522,838	- 25	-0.00
CD-2	490,941	538,250	+15,387	+ 2.94	523,011	+ 148	+0.03
CD-3	491,034	556,455	+33,592	+ 6.42	522,909	+ 46	+0.01
CD-4	490,698	455,899	-66,964	-12.81	522,880	+ 17	+0.00
CD-5	490,700	439,126	-83,737	-16.02	522,854	- 9	-0.00
CD-6	490,934	520,302	-2,561	- 0.49	522,477	- 386	-0.07
CD-7	491,030	554,327	+31,464	+ 6.02	522,623	- 240	-0.05
CD-8	490,974	547,481	+24,618	+ 4.71	523,225	+ 362	+0.07
CD-9	490,805	578,629	+55,766	+10.67	522,950	+ 87	+0.02
Misrepre-			ŕ		,		
sentation	+1,012		+321,654			+1,320	
Aver/Dist	490,881	522,863	<u>+</u> 35,739	<u>+</u> 6.84	522,863	<u>+</u> 147	<u>+</u> 0.03

^{*} All 1980 populations are computed using the revised figures certified by the U.S. Bureau of the Census under P.L. 94-171 on November 16, 1981.







CHAPTER 155

CONGRESSIONAL

