Chapter ILHR 69

APPENDIX A

The material contained in this appendix is for clarification purposes only. The notes and illustrations are numbered to correspond to the number of the rule as it appears in the text of the code.

A-69.04 REPRINT OF s. ILHR 50.04

ILHR 50.04 Buildings exempt from code requirements. This code does not apply to the following types of buildings:

- (1) One- and 2-family dwellings and outbuildings in connection therewith such as barns and private garages.
 - (2) Buildings used exclusively for farming purposes.

Note: For a definition of "farming," see s. 102.04 (3), Stats

- (3) Buildings used primarily for housing livestock or for other agricultural purposes, located on research or laboratory farms of public universities or other state institutions.
- (4) Temporary buildings, used exclusively for construction purposes, not exceeding 2 stories in height, and not used as living quarters.
- (5) Buildings located on Indian reservation land held in trust by the United States.
- (6) Buildings owned by the federal government. Buildings owned by other than the federal government and leased to the federal government are not exempt.
- (7) Bed and breakfast establishments as defined in s. ILHR 51.01 (11a).
- (8) Community-based residential facilities located in existing buildings and providing care, treatment and services to 3 to 8 unrelated adults.
- (9) An adult family home certified under s. 50.032 (1) (b), Stats.
- (10) A one- or 2-family dwelling in which a home occupation is located.

ILHR 69 Appendix A

A-69.10 (2) PETITION FOR VARIANCE FORM

Wisconsin Departme Labor and Human R Dept. Use Only Plan No.	elations	Petitio	n For Varian	ce Applic	201 É. P.O. B Madiso	& Buildings Division Washington Ave. ox 7969 on, WI 53707 one: (608) 266-3151
Amount Paid		,				Page 1 of
PLEASE TYPE OR PRI 1. Owner Informati				y other governme		
Name	OII		ect Information (ccupancy Chapter(s) a	nd Hee	3. Designer inf Designer	Registration #
		Dunding Q	occipancy onepian(s) a		Ocsigno	r registration w
Company Name		Tenant Name (if any)		Design Firm		
Number and Street		Project Location (number and street)		Number and Street		
City, State and Zip Code		City Village Township of		City, State and Zip Code		
Contact Person		County of			Contact Person	
Telephone Number	Fax Number	Prop. ID #	(tax parcel # - contact	county)	Telephone Number	Fax Number
4. Plan Review Sta	[()	On h		☐ Alrea	1()	().
Review By: State Plan Number 5. State the code si		☐ Appi ☐ Subr	minary design roved, requesting re- mitted with petition	into o i	compliance with curre will be submitted after r	er petition determination
petition for varian	ice.					
6. Reason why com	pliance with the cod	de cannot b	e attained without	the variance.		
	sed means and ratio			- '.		as addressed by the
8. List attachments articles, expert op	to be considered as binion, previously app			1		test reports, research
shall not sign	omplete fee information st be the owner of the petition unless Pow	on) he building er of Attorn	or project. Tenant ney is submitted wi	s, agents, des th the Petition	signers, contractors for Variance Applic	, attorneys, etc.,
Petitioner's Name (type	pe or print)		it is true and that I have	significant owner	ship rights to the subject	
Petitioner's Signature			Subscribed and sworn to before me this date	Notary Public	` .	My commission expires on
Complete Other S	ide					SBD-9890 (R. 05/94)

A-69.10 (2) PETITION FOR VARIANCE FORM

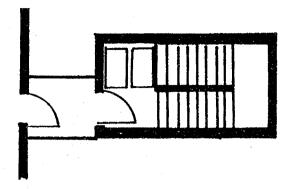
Owner's Name	Project Location	Plan Number
To be complete	epartment Position Statement and for variances requested from ILHR 50-64, ILHR re related requirements	Page 2 of
I have read the petition for variance a	and recommend: (check appropriate box)	
☐ Approval ☐ Conditional Appr	roval Denial No Comme	nt
Explanation for recommendation including	ng any conflicts with local rules and regulation	ns and suggested conditions
Fire Department Name and Address		
Fire Chief or Designee Name (type or print)		Telephone Number
Fire Chief or Designee Signature		Date Signed
To be completed for variances required municipality or orders are with the petition for variance and the petition for variances required to the petition for variance and the petition for varia	duilding Inspection Recommendat Juested from ILHR 20-23, also to be used if ILHR 5 ritten on the building under construction; optional a and recommend: (check appropriate box)	0-64 plan review is by in other cases.
	roval	
—		
		
Explanation for recommendation includin		
	ng any conflicts with local rules and regulation	

A-69.17 (2) (b) REPRINT OF s. Trans 200.07

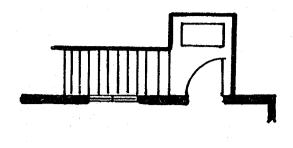
Trans 200.07 Handicapped parking signs. (1) PURPOSE. The purpose of this section is to define and illustrate the design, size and installation requirements of the official traffic signs required under s. 346.503 (1), Stats., related to reserved parking spaces for handicapped persons.

- (2) SIGN DESCRIPTION. (a) The sign shall consist of a white rectangle with longer dimension vertical, having green message, a green arrow, if required under this section, and a blue and white international symbol for the barrier-free environments. The sign may be reflective or non-reflective.
- (b) The sign shall include the words "reserved parking" and the words "vehicles with VET or DIS plates or state disabled card" or other words with a similar meaning.
- (c) The size of the sign shall be not less than 12 inches by 18 inches. When used on a highway with a speed limit of more than 35 miles per hour, it shall be not less than 18 inches by 24 inches.
- (d) A right arrrow, left arrow or the words "This Stall" or similar wording shall be included near the bottom of the sign.
- (3) SIGN PLACEMENT. Each sign shall be erected on an adequate support. On highways, the vertical distance from roadway to the bottom of a sign shall be not less than 7 feet, except when overhead obstructions necessitate a lower height. In off-highway parking lots, the vertical distance from the parking lot surface, or top of curb if any, to the bottom of a sign shall be not less than 4 feet. A single sign with the message "This Space" or similar wording shall be used to designate a single reserved space. At least 2 signs are required for multiple reserved spaces. When 2 signs are used they shall be located at the outermost limits of the spaces reserved and, by arrrow, designate the location of the reserved spaces.
- (a) A sign shall be located at the end of an angled or right-angled space and shall be set to face a motorist entering the space.
- (b) When the reserved space is parallel to the edge of a roadway, a sign shall be set at an angle of approximately 30° with the line of traffic.
- (4) Signs which are in place prior to May 1, 1983 section may remain in place and have the same effect as the signs described herein for 5 years after May 1, 1983 chapter provided that they include the international symbol for barrier-free environments and the wording required under sub. (2) (b) either as part of the original sign or on a supplementary placque or placques. The requirements under sub. (3) do not apply to these signs.

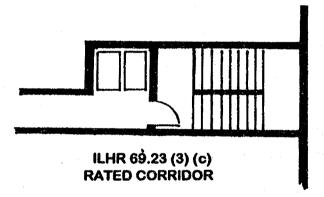
A-69.23 EXAMPLES OF AREAS OF RESCUE

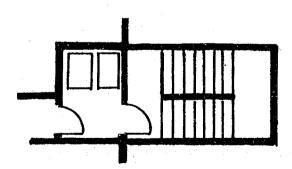


ILHR 69.23 (3) (a) SMOKEPROOF STAIR TOWER

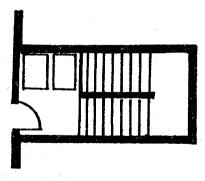


ILHR 69.23 (3) (b) EXTERIOR EXIT STAIR





ILHR 69.23 (3) (d) VESTIBULE/RATED STAIR

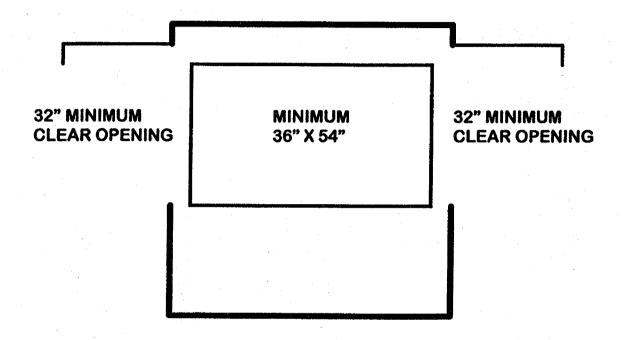


ILHR 69.23 (3) (e) RATED STAIR ENCLOSURE

ILHR 69 Appendix A

A-69.28 (2) (a) LIMITED-USE ELEVATORS/PLATFORM AND SHAFT DIMENSIONS

LIMITED-USE ELEVATOR

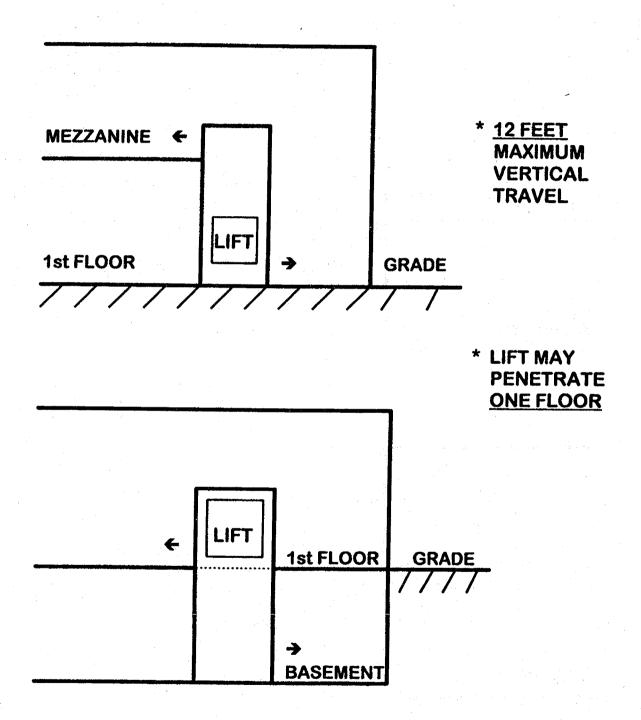


MINIMUM PLATFORM SIZE: 36" X 54"

MINIMUM SHAFT SIZE: (INSIDE DIM.) 5'-8" X 5'-8"

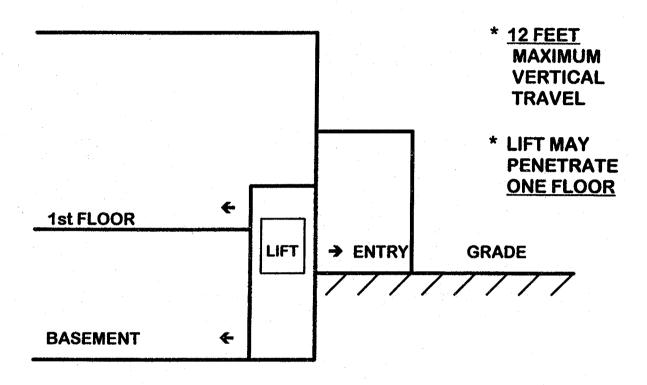
A-69.28 (2) (b) 2. VERTICAL WHEELCHAIR LIFT/NUMBER OF STOPS

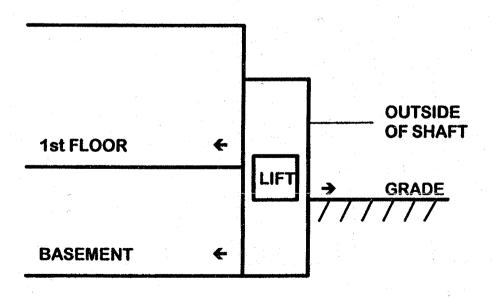
2 - STOP VERTICAL WHEELCHAIR LIFT



A-69.28 (2) (b) 2. VERTICAL WHEELCHAIR LIFT/NUMBER OF STOPS

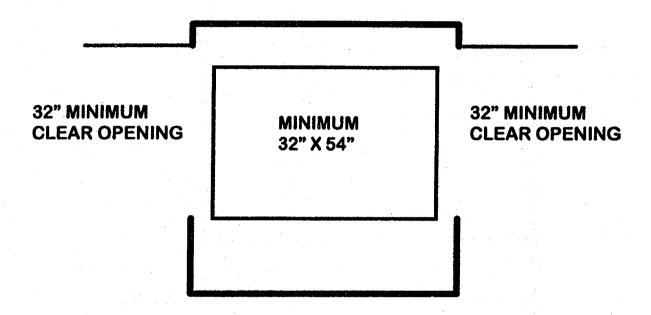
3 - STOP VERTICAL WHEELCHAIR LIFT





A-69.28 (2) (b) 3. VERTICAL WHEELCHAIR LIFT/PLATFORM AND SHAFT DIMENSIONS

VERTICAL WHEELCHAIR LIFT

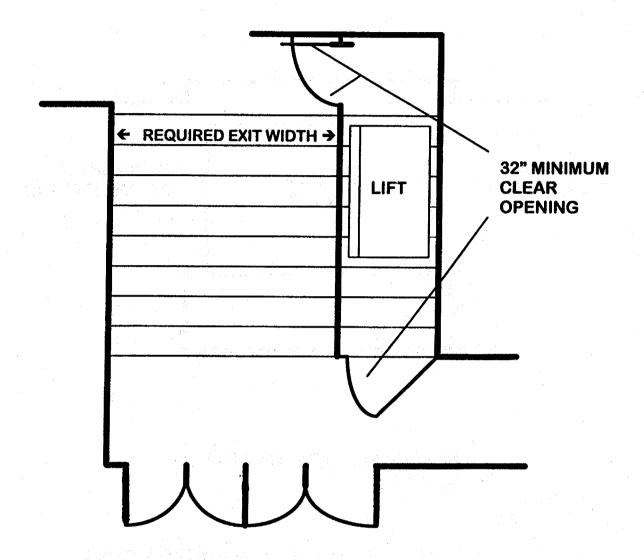


MINIMUM PLATFORM SIZE: 32" X 54"

MINIMUM SHAFT SIZE: (INSIDE DIM.) 4'- 3" X 5'- 0"

A-69.28 (2) (c) INCLINED WHEELCHAIR LIFT

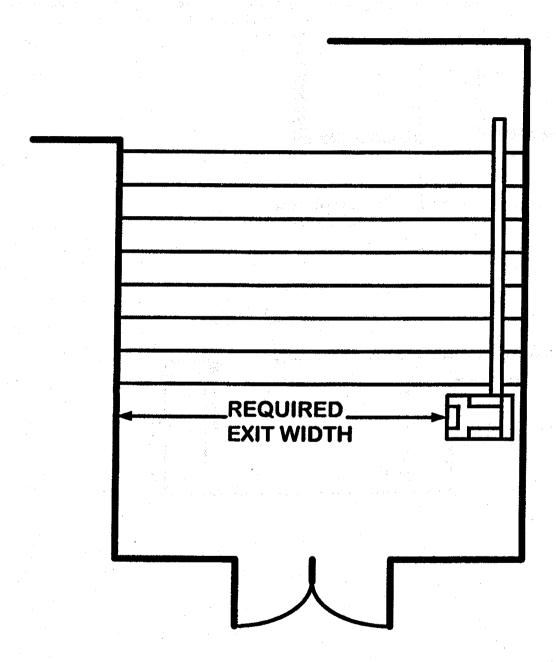
INCLINED WHEELCHAIR LIFT



- * REQUIRED EXIT WIDTH/UNOBSTRUCTED
- * NUMBER OF OCCUPANTS/DETERMINE EXIT WIDTH

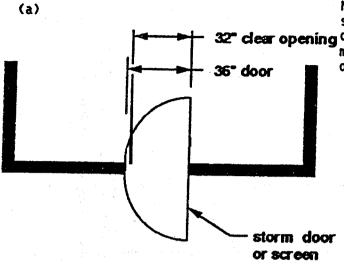
A-69.28 (2) (d) STAIRWAY CHAIRLIFT

STAIRWAY CHAIRLIFT



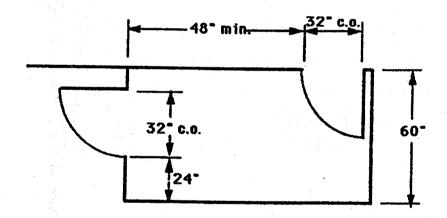
- * REQUIRED EXIT WIDTH/UNOBSTRUCTED
- * NUMBER OF OCCUPANTS/DETERMINE EXIT WIDTH

A-69.29 OFFSET DOORS IN SERIES

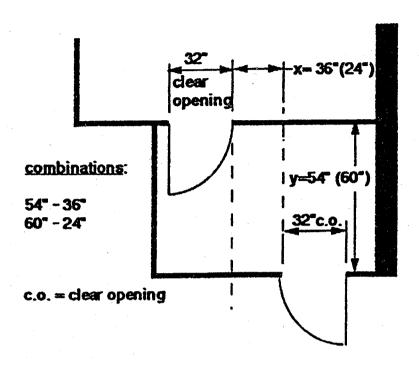


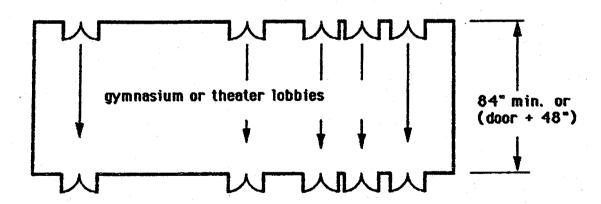
Note: A door with a screen or storm door is also considered a 32 clear opening door in series. A minimum of 84 inches must be provided between the 2 doors.

(b)



A-69.29 OFFSET DOORS IN SERIES





doors in series

In exits with multiple doors, the most direct path will be utilized to determine doors in series. Maneuvering across pedestrian traffic flow to use a door not in the direct exit path shall not be accepted.