Trans 157

Chapter Trans 157

AMBULANCE INSPECTION

SUBCHAPTER I GENERAL PROVISIONS Trans 157.01 Purpose and scope; con- struction (p. 231) Trans 157.02 Definitions (p. 232)	Trans 157.17 Communications (p. 239) Trans 157.18 Color, paint, and finish ap- plicable to ambulance dis- playing "Star of Life" sym-
Trans 157.02 Demittions (p. 252) Trans 157.03 Annual inspections (p. 232)	bol (p. 239) Trans 157.19 Lettering and markings ap-
Trans 157.04 Specialized emergency med-	plicable to ambulances dis-
ical care vehicles (p. 233)	playing "Star of Life" sym-
Trans 157.05 Exceptions for ambulances	bol (p. 239)
in service before December	Trans 157.20 Color, lettering and mark-
30, 1979 (p. 233)	ings on ambulances that do
Trans 157.06 Sale or lease of new or used	not display the "Star of Life"
vehicles for use as ambu- lances (p. 234)	symbol (p. 239) SUBCHAPTER III MEDICAL
Trans 157.07 Variances (p. 234)	AND SURGICAL EQUIPMENT
SUBCHAPTER II VEHICLE STANDARDS	Trans 157.21 Stretchers, cots and patient
Trans 157.09 Patient compartment inte-	restraints (p. 240)
rior dimensions (p. 235)	Trans 157.22 Suction aspirator system (p.
Trans 157.10 Doors (p. 235)	240)
Trans 157.11 Bumpers, steps, and step-	Trans 157.23 Oxygen equipment and test
wells (p. 236)	(p. 241)
Trans 157.12 Tires and wheels (p. 236)	Trans 157.24 Extrication equipment (p.
Trans 157.13 Batteries (p. 236)	242)
Trans 157.14 Environmental climatic	Trans 157.25 Medical and surgical equip-
equipment (p. 236)	ment (p. 243)
Trans 157.15 Lighting, ambulance exte-	Trans 157.26 Standard mandatory mis-
rior and interior (p. 237)	cellaneous equipment (p.
Trans 157.16 Siren - public address sys-	244)
tem (p. 238)	

SUBCHAPTER I GENERAL PROVISIONS

Trans 157.01 Purpose and scope; construction. (1) The purpose of this chapter is to prescribe minimum vehicle and medical equipment specifications for ambulances and to establish administrative procedures for implementing the ambulance inspection program under s. 341.085, Stats.

(2) This chapter applies to all ambulances in service in this state on or after December 30, 1979.

(3)(a) This chapter shall be construed liberally to effectuate the legislative purpose of promoting safe, efficient emergency transportation for the sick, injured and disabled.

(b) Vehicles subject to the standards and specifications prescribed in the chapter are also subject to any other administrative rule or statute governing motor vehicle design, construction or equipment. Unless the express terms or context requires otherwise, this chapter shall be construed as supplementing rather than conflicting with such statutes or other administrative rules.

(c) This chapter prescribes minimum standards applicable to all ambulances subject to inspection under s. 341.085, Stats. Ambulance service providers may exceed these minimum standards. Also, some ambulances may be subject to higher or more restrictive standards imposed as conditions for receiving federal assistance in connection with the acquisi-

tion of ambulance vehicles and equipment. Ambulance service providers are responsible for complying with all conditions and requirements, including those relating to color, marking and the use of the "Star of Life" symbol, contained in federal financial assistance grants or agreements.

History: Cr. Register, December, 1979, No. 288, eff. 1-1-80.

Trans 157.02 Definitions. As used in this chapter:

(1) "Ambulance" means any emergency motor vehicle, whether privately or publicly owned, which is designed, constructed or equipped to transport patients.

(2) "Department" means the department of transportation.

(3) "Inspector" means any officer or employe of the department who is authorized and assigned the duty of conducting ambulance inspections under this chapter.

(4) "Person" means any individual, corporation, partnership, association, the state and political subdivision thereof and any municipal corporation.

(5) "EMT" means emergency medical technician.

(6) "Type I Ambulance" means a motor truck with a modular unit having a rear window opening into the modular unit (See Figure I).

(7) "Type II Ambulance" means a van type vehicle constructed or converted with a raised roof (See Figure II).

(8) "Type III Ambulance" means a specialty van and modular unit with a walk-through from the cab to the modular unit (See Figure III).

History: Cr. Register, December, 1979, No. 288, eff. 1-1-80.

Trans 157.03 Annual inspections. (1) No person may use any motor vehicle for the purpose of providing ambulance services unless the vehicle has been inspected and approved annually by the department for use as an ambulance in this state. Except as otherwise provided, each ambulance so inspected shall meet the minimum standards applicable to that vehicle under subchs. II and III.

(2) The registrant shall present the vehicle for inspection when notified by the department and shall cooperate with the inspector. Whenever possible, the department shall perform the inspections at the registrant's place of business or other site convenient to the registrant's base of operation. The inspector shall conduct the inspection in a manner that will not interfere with the registrant's service.

(3) (a) Subject to sub. (4) if upon inspection a vehicle is found to be unsafe or improperly constructed or equipped for use as an ambulance, the inspector shall attach an "OUT OF SERVICE" sticker to the glass in the rear door of the vehicle. A vehicle may not be put in service as an ambulance while the sticker is so displayed. Except as provided in par. (b), the "OUT OF SERVICE" sticker may be removed only after the deficiencies noted on the inspection report have been corrected and the vehicle has been reinspected and approved by the department.

(b) The owner or lessee of a vehicle that has been declared "out of service" may remove the sticker without the department's approval if Register, August, 1984, No. 344

the vehicle is no longer to serve as an ambulance. In that event, the owner or lessee shall remove all special ambulance identifying markings and features from the vehicle, including:

- 1. Removing the red lights and siren unless the vehicle is being converted for use as another kind of authorized emergency vehicle;
- 2. Removing the "Star of Life" symbol, if displayed; and
- 3. Removing or painting over any lettering identifying the vehicle as an ambulance.

(4) If upon inspection a vehicle is found defective or deficient but, in the judgment of the inspector, may nevertheless be operated as an ambulance without seriously affecting the safe transportation of sick, injured or disabled persons, the inspector shall note the deficiency on the ambulance inspection report and shall specify the time, not to exceed 30 days, in which the registrant is required to correct the defect or deficiency. If the defect or deficiency is not corrected within the time allowed, the vehicle may not be used as an ambulance.

History: Cr. Register, December, 1979, No. 288, eff. 1-1-80.

Trans 157.04 Specialized emergency medical care vehicles. (1) In recognition of their highly specialized design, construction, equipment and function, mobile intensive care units and similar vehicles designed and equipped for neonatology medical services, that are used only for transportation of patients between hospitals, are exempt from the vehicle and equipment standards prescribed in this chapter. Trans 157.09 to 157.11, 157.14, 157.15(3) to (5), 157.18, 157.19 and 157.20 and subch. III.

(2) Vehicles subject to this section may not be used to respond to accident calls and shall be used for mobile intensive care or neonatology medical care purposes.

(3) The vehicles may be marked as ambulances but also shall be marked as a "Mobile Intensive Care Unit" or as a "Neonatology Medical Care Unit".

History: Cr. Register, December, 1979, No. 288, eff. 1-1-80.

Trans 157.05 Exceptions for ambulances in service before December 30, 1979. (1) Any ambulance titled to a licensed ambulance service provider before December 30, 1979 shall meet the requirements of subchs. II and III, except that the owner is not required to:

(a) Alter warning lamps already installed on the vehicle;

(b) Install spot or flood lamps;

(c) Install an air conditioner in the cab and patient compartment; and

(d) Install the 3,000 liter, M-size ozygen equipment if a hospital type piped oxygen is provided and there is insufficient room for an M-size tank.

(2) Any ambulance titled to a licensed ambulance service provider on or after August 1, 1976 and before December 30, 1979 need not be altered to provide a 12-inch aisle, if the patient compartment is at least 116 inches in length and at least 60 inches in height.

(3) In addition to the exceptions enumerated in sub. (1), any ambulance, titled to a licensed service provider as of August 1, 1976, is exempt from the interior dimensional standards specified in Trans 157.09 if the interior of this vehicle's patient requirements is:

(a) At least 100 inches in length and at least 48 inches in width; and

(b) At least 54 inches in height and there is at least 39 inches of space between the surface of the litter and the ceiling. Any ambulance that is continued in service under this subsection that does not meet all other requirements of this chapter may not display the "Star of Life" symbol.

(4) The right to continue operation of ambulances under this section shall exist for the effective life of the vehicles, but that right is not transferable to any other person.

History: Cr. Register, December, 1979, No. 288, eff. 1-1-80.

Trans 157.06 Sale or lease of new or used vehicles for use as ambulances. Any person selling or leasing any new or used vehicle that is intended to be used as an ambulance shall provide the purchaser or lessee with a written notice stating that the vehicle complies with the requirements of this chapter.

History: Cr. Register, December, 1979, No. 288, No. 1-1-80.

Trans 157.07 Variances. (1) Any licensed ambulance service provider having an ambulance that is subject to s. Trans 157.05(3) but which does not meet the interior dimensional specifications listed in s. Trans 157.05 (3) (a) and (b), may apply to the department for a variance to permit the continued operation of that vehicle as an ambulance under this chapter.

(2)(a) The department may grant a variance if it determines that the lack of such variance will create an undue hardship in meeting the emergency medical service needs of the community the applicant serves.

(b) In determining whether an undue hardship may be created if a variance is not granted, the department shall consider:

1. The kind and amount of emergency medical services available in the immediate area served by the applicant;

2. The presence of other ambulance service providers in surrounding communities that might be available to assist in emergencies through mutual aid agreements or other similar arrangements;

3. The number and type of emergency and nonemergency service calls made by the applicant within the 2-year period immediately preceding the date of application;

4. Any plans developed by the applicant to upgrade the existing vehicles to established specifications; and

5. Any other information that may be relevant to the question of the need for a variance in the particular case.

(3) Each application for a variance shall be referred by the department to the department of health and social services for review and recommendation. The department shall give great weight to such recommendation when deciding whether a variance should be granted.

(4) The department shall recognize as valid all waivers of variances issued to licensed ambulance service providers by the department of health and social services under H 20.03 (4) (f) prior to July 1, 1979.

(5) The issuance of a variance to any person for any ambulance does not exempt that vehicle from the annual inspection requirements imposed in this chapter.

(6) The right to continue operation of an ambulance for which a waiver or a variance has been granted or recognized under this section is not transferable to any other person.

History: Cr. Register, December, 1979, No. 288, eff. 1-1-80.

SUBCHAPTER II VEHICLE STANDARDS

Trans 157.09 Patient compartment interior dimensions. (1) The patient's compartment shall have not less than 300 cubic feet of space less 10% deviation for cabinets, and shall meet the following specifications:

(a) Length. Measured from the partition to the inside edge of the rear loading doors at the floor shall be at least 116 inches in length. This length in the compartment shall be at least 25 inches and not more than 30 inches of unobstructed space at the head of the primary patient, measured from the technician's seat backrest to the forward edge of the style 1 cot.

(b) *Width*. The width of the compartment after cabinet and cot installation shall be at least 12 inches with a maximum of 18 inches of clear aisle walkway between the primary cot and the squad bench or cot. A center mounted cot arrangement is permitted as long as a 12 inch aisle space is maintained.

(c) *Height.* The patient compartment shall be at least 60 inches in height over the patient area measured from floor to ceiling, exclusive of cabinets or equipment and symmetrical corners and edges.

(2) The interior of the body shall be free of all unnecessary projections. All hangers or supports for equipment and devices shall be mounted as flush as possible with the surrounding surface when not in use. Padding shall be placed at all head area obstructions which may prove dangerous to persons moving about in the patient compartment. Other exposed edges shall be broken with at least % inch radius or chamfer, and a % to 1 inch radius on exposed corners. The finish of the entire patient's compartment including interiors of storage cabinets shall be impervious to soap and water, disinfectants, mildew and shall be fire resistant. [See Figure IV for illustration of interior dimensional measurements.]

Trans 157.10 Doors. An ambulance shall have 2 unobstructed door openings in addition to the doors for the driver cab compartment. There shall be at least one door opening on the right forward side and a single door or double doors at the rear of the patient compartment. A forward hinged single door, double doors or a sliding type door shall have a minimum right side door opening of 30 inches in width, and 54 inches in height for Types I and III and 42 inches in height for Type II. Rear loading doors, single or double, shall cover a clear opening of not less than 46 inches in height and 44 inches in width for Types I and III, and the manufacturer's standard for Type II. Both doors shall be hinged at the outer edges and open back towards the side of the vehicle. The ambu-

Register, August, 1984, No. 344

lance body doors shall be equipped with not less than 250 square inches of safety glass area per door. Doors shall be designed for easy release, but an accidental opening shall be prevented by an interlocking system that functions even when doors are not completely closed. Each door shall have effective compression or overlapping seals to prevent the entry of dust, water and air. Doors may contain and be equipped with recessed compartments as applicable to the interior for storage of supplies and devices.

History: Cr. Register, December, 1979, No. 288, eff. 1-1-80.

236

Trans 157.11 Bumpers, steps, and stepwells. Chassis manufacturer's standard bumpers shall be furnished with the exception of the rear bumpers of Type I and III ambulances. The ambulance shall have a sturdy fullwidth rear vehicular and body bumper with step, secured to the vehicle's chassis-frame. The rear bumper and step shall be adequate to support the test weight of 500 pounds without flexing or buckling. A step shall be installed at the back (loading) door opening, if the patient compartment floor is more than 18 inches above the ground. The step installation shall be of equal distance plus or minus 2 inches between the ground and the floor. The bumper step shall be designed to prevent the accumulation of mud, ice, or snow and made of antiskid open grating metal, and may be equipped with folding style step. These steps may not be located or exposed to the interior of the ambulance when the doors are closed. All necessary steps shall be at least the width of the door opening for which they are provided. The steps shall have a minimum depth of 5 inches, and a maximum depth of 10 inches tread.

History: Cr. Register, December, 1979, No. 288, eff. 1-1-80.

Trans 157.12 Tires and wheels. (1) Each tire shall have not less than 1/16 inch tread depth. The depth shall be measured at 2 points not less than 15 inches apart in any major tread groove at or near the center of the tire.

(2) Wheels, tires and brake drum assemblies shall be in balance up to speeds of 70 miles per hour.

(3) During the period between November 15 and April 1, snow tires with studs may be installed on an ambulance.

(4) Tire chains of reasonable proportions may be used on any ambulance where required for safety because of snow, ice or other conditions that may cause a vehicle to skid.

(5) Recapped tires may not be installed on any ambulance.

History: Cr. Register, December, 1979, No. 288, eff. 1-1-80.

Trans 157.13 Batteries. All ambulances shall be equipped with a 2-battery system. All batteries should be securely attached to prevent dislocation in the event of an accident. When mounted outside of the engine compartment the battery shall be contained in a closed, drained, weather-tight and vented compartment in the body skirt, which shall retain the battery in the event of an upset or rollover. The battery compartment door or cover shall be secured by a latch. The battery cables may not be spliced.

History: Cr. Register, December, 1979, No. 288, eff. 1-1-80.

Trans 157.14 Environmental climatic equipment. All ambulances shall be equipped with a complete climate environmental system to supply and maintain clean air conditions and an inside temperature at a comfortable level in both driver and patient compartments. The various systems for heating, ventilating and air conditioning may be separate or combination systems that permit independent control of environment within each compartment. The driver and patient compartment environments may not be dependent upon one another in any way.

History: Cr. Register, December, 1979, No. 288, eff. 1-1-80.

Trans 157.15 Lighting, ambulance exterior and interior. (1) EXTERIOR LIGHTING. The basic exterior vehicle lighting shall include: headlamps, parking lamps, directional signal lamps, tail and stoplamps, sidemarker lamps, license plate lamp, backup lamps, hazard warning lamp, clearance lamps, when applicable, emergency warning lamp, corner warning lamps, floodlamps, and spotlamp. Alternating headlamps are not permitted.

(2) WARNING LAMPS. (a) 1. A roof top-mounted 360D rotating dome red beacon lamp having a minimum of 35,000 candle power; or

2. At least 2 rotating dome red beacon lamps mounted at or below the roof line each having a minimum of 35,000 candle power and which in combination are visible at 360D.

(b) Alternate pattern, flashing red lamps shall be located on the upper body or on the roof corners. The corner warning lamps, dome or tunnel style showing 2 on the front facing front, and 2 on the rear facing rearward shall be the seal beam type having a minimum of 500 candle power output each.

(c) In addition, at least 2 regular red flashing warning lamps shall be located in, on, behind or in front of the vehicle's radiator grill. The lamps shall be so designed and mounted as to be plainly visible and understandable from a distance of 500 feet both during normal sunlight and during hours of darkness.

(d) Warning lamps may not be obstructed by open doors.

(e) Notwithstanding the provisions of this chapter relating to the color of warning lamps installed on ambulances, any ambulance may be equipped with any color warning lamp authorized by statute.

(3) FLOODLAMPS AND LOADING LIGHTS (EXTERIOR). Sealed flood lighting units shall be located at the rear, left and right sides of the ambulance. Floodlamps shall be integrally mounted below the roof line but not less than 75 inches above the ground and unobstructed by open doors. Each flood lamp shall have a minimum of 800 candlepower output. Flood lighting at the rear shall be arranged to illuminate the ground area immediately surrounding the loading doors. The switches shall be shielded and shall control each side separately. (See Figures I, II and III for illustration of lighting placement and installation.)

(4) AMBULANCE INTERIOR LIGHTING. (a) The basic interior ambulance lighting shall include: driver compartment dome lamp, instrument panel lamps and indicators, master switch panel or console lamps, other warning lamps, door-open indicator, and glove box lamp, when applicable.

(b) The patient compartment shall include: overhead or dome lighting and on Type I and III vehicles, step-well lamp(s), and switch panel lighting.

(c) The lighting shall be designed and located so that no glare is reflected from surrounding areas to the driver's eyes or line of vision, from instrument and switch control panels or other area that are illuminated while the vehicle is in motion.

(5) PATIENT COMPARTMENT ILLUMINATION. (a) Normal white illumination in all patient areas shall be not less than 15 foot candle intensity measured all along the center line of the clear floor with doors open and all ambient light obliterated. Patient compartment lighting shall also be capable in combination, or by separate means, of providing 35 to 55 foot candle intensity, when measured over at least 90% of the surface area on top of the litters and squad bench. Variable lighting levels shall be controlled by the EMT by switches or with a fireproofed Underwriter's Laboratory approved rheostat.

(b) Only white colored lamps or lenses may be used in the patient compartment. The normal patient compartment lamps and stepwell lamps shall be automatically activated when the entrance doors are opened or when otherwise controlled by driver's master switch. Interim fixtures (interior) shall be nearly flush mounted and may not protrude more than a nominal 1.5 inches.

(c) Fluorescent lighting that operates on 12 volts may be used. The lamps may not extend more than 4 inches from the mounting surface. These fixtures may be mounted at the intersection of the ceiling and walls.

History: Cr. Register, December, 1979, No. 288, eff. 1-1-80.

Trans 157.16 Siren - public address system. (1) SIREN. The combined siren (with warning lights permitted) and public address system shall include radio amplification capability, complete with speaker and noise cancelling microphone. The siren control functions and related characteristic sound patterns shall consist of manual and automatic wail, yelp, and "HiLo" sound when applicable or specified. The siren unit shall be capable of powering a nominal 80 watts RMS with one speaker and not less than 130 watts RMS with a 2-speaker load. In voice operation, the power output shall be a nominal 35 watts RMS into one speaker and a nominal 170 watts RMS into 2 speaker system, with not more than 10% voice distortion from 300 to 3,000 Hz. The public address amplifier shall be independent of the 2-way (mobile) radio except that a common microphone and control housing group may be used. The siren assembly as installed in the vehicle shall not cause radio noise interference.

(2) SPEAKERS. (a) A single speaker (siren/public address/radio) having a minimum rating of 100 watts RMS with a maximum output to be delivered each 14.5 VDC input shall be installed outside on the vehicle. Design and construction shall ensure that no parts will become loose and shall withstand the strains, jars, vibrations, shocks and other similar conditions incident to service operations. Installation shall be on reinforced mounting to prevent drumming and vibration. The speaker shall be mounted facing forward, located near the longitudinal center line and front section of the emergency vehicle. Speaker location shall permit servicing of the vehicle without removing the speakers or interfering with the intent or vision of the warning lights.

History: Cr. Register, December, 1979, No. 288, eff. 1-1-80.

Trans 157.17 Communications. An ambulance shall have hospital radio contact capability on a hospital ambulance frequency that directly connects to the hospital emergency department.

History: Cr. Register, December, 1979, No. 288, eff. 1-1-80.

Trans 157.18 Color, paint, and finish applicable to ambulance displaying "Star of Life" symbol. The exterior color of the ambulance shall be basically white in combination with orange stripe and blue lettering and emblems. An orange stripe not less than 6 inches nor more than 14 inches wide shall encircle the entire ambulance body configuration at the belt line (below the lowest edge of cab windows). This band when viewed horizontally shall appear as a stripe nearly parallel to the road.

History: Cr. Register, December, 1979, No. 288, eff. 1-1-80.

Trans 157.19 Lettering and markings applicable to ambulances displaying the "Star of Life" symbol. The material for the emblems and markings shall be applied using reflectorized material. The reflective color used shall be blue and white. When applicable the emblems and markings shall be of the type, size, color and location as follows:

(1) FRONT MARKINGS. (a) The word "AMBULANCE" in block, blue letters, not less than 4 inches high shall be mirror image centered above the grill.

(b) Block type blue, "Star of Life" shall be not less than 3 inches on a 4-inch white field located both to the right and left of the word "AMBU-LANCE."

(2) SIDE AND REAR MARKINGS. (a) The word "AMBULANCE" shall be in block, blue letters on the white field of not less than 6 inches in height centered along side or under the "Star of Life" in each side and rear of the vehicle body.

(b) The blue "Star of Life" to be not less than 16 inches on a white field.

(c) The "Star of Life" emblem may be provided on each window glass of the rear doors without the white field when space is limited.

History: Cr. Register, December, 1979, No. 288, eff. 1-1-80.

Trans 157.20 Color, lettering and markings on ambulances that do not display the "Star of Life" symbol. (1) Any ambulance on which the "Star of Life" symbol is not displayed may be painted any color or combination of colors and shall bear the lettering and markings prescribed in sub. (2).

(2) The material for lettering and marking shall be applied in a color contrasting with the color of the ambulance. The use of reflectorized material for the lettering and markings is preferred, but is not mandatory. When applicable, the lettering and markings shall be of the type, size, color and location as follows:

(a) Front markings. The word "AMBULANCE" or "RESCUE SQUAD" in block letters, not less than 4 inches high shall be centered

Register August 1984 No. 344

above the grill. The use of mirror image lettering on the front marking is preferred, but is not mandatory.

(b) Side and rear markings. The word "AMBULANCE" or "RES-CUE SQUAD" shall be in block letters of not less than 6 inches in height placed on each side and on the rear of the vehicle body.

History: Cr. Register, December, 1979, No. 288, eff. 1-1-80.

SUBCHAPTER III MEDICAL AND SURGICAL EQUIPMENT

Trans 157.21 Stretchers, cots and patient restraints. (1) Every ambulance shall be equipped with the following: one sturdy, lightweight, alllevel style 1 cot for the primary patient, and a style 30 folding stretcher or a combination stretcher chair each with legs and 2 wheels, designed to permit a patient to be carried (or wheeled) on stairways and through other narrow areas or equivalent. Stretchers, cots, and litters shall conform to the dimensions of Table I. The length and width measurements shall be taken at the metal framing excluding joint fittings. Wheeled cots shall include foot and head pulls and a polyester foam mattress at least 3 inches thick, covered with vinyl coated nylon fabric.

TABLE I

Ambulance Stretchers, Cots, and Litters

Stretchers, Cots, and Litters	Dimensions (in inches)		
	Length Minimum	Width Minimum	Bed Height Maximum
Style 1—Wheeled Cot (Elevating)	75	22	15
Style 2—Wheeled Cot-Bench (Non-Elevating)	73	20	19
Style 3—Folding Stretcher or Combination Stretcher Chair	73 1/2	19	8 1/4

(2) At least 3 strap-type restraining devices (chest, hip and knee) shall be provided for each stretcher, cot and litter to prevent longitudinal or transverse dislodgement of the patient during transit. Restraining straps shall be made of nylon and shall be at least 2 inches in width. The straps also shall be constructed as a 2-piece assembly with quick release buckles and shall be removable for easy cleaning.

History: Cr. Register, December, 1979, No. 288, eff. 1-1-80.

Trans 157.22 Suction aspirator system. (1) An engine vacuum operated or electrically powered suction aspirator system shall be provided for the primary patient. The installed suction system shall be powerful enough to provide an air flow of at least 30 liters per minute (1.06 cubic feet per minute) at the end of the delivery tube and a vacuum of at least 300 millimeters (11.811 inches) of mercury to be reached within 4 seconds after the tube is clamped. The suction line shall be securely fastened to prevent damage, but remain accessible for inspection and repair. The engine vacuum type aspirator system shall be connected to check valve and reservoir chamber having a volume of not less than 575 cubic inches, in line between the vacuum source and the aspirator. Aspirator suction

shall be connected to a single, plug-in, self-sealing valve. The suction line connection shall be a labeled, plug-in outlet located near the oxygen outlets, but far enough away to permit easy handling of necessary component parts. The suction system shall include 2 mating outlet fittings or a yoke for the valve connection. The aspirator unit shall be securely mounted and located near the primary patient (action area). The vacuum indicator gauge shall be approximately 3 inches (J ¼) in diameter, with readout increments of not less than 10 mm. Hg., and numerical markers at least every 100 mm. Hg. The total range shall be at least 0 to 760 mm. Hg. The vacuum adjustor/shutoff valves, either in combination or separately controlled, shall control vacuum setting within 10 mm. Hg. and discontinue aspriation instantly. The collecting bottle shall be nonbreakable and transparent with not less than 500 cc holding capacity. One spare nonbreakable suction collecting bottle shall be stored nearby if a disposable bag is not used. The following accessories shall be furnished and stored readily available. One suction rinsing water bottle; one semirigid pharyngeal suction tip (nonmetallic); spare suction tip and catheters; one Y connector for tracheal suctioning, one three meters (approximately 10 feet) of translucent, wide bore, nonkinking suction tubing (reasonably thick walled to prevent its collapse under high suction); and all other devices or accessories specified or required for a ready-to-use aspriration system.

(2) Every ambulance shall be equipped with a portable suction unit providing a vacuum of at least 380 mm. Hg (15 inches of mercury) and a free airflow rate of at least 15 liters per minute. Portable canister (Freon) suction units are not allowed. Gas or electrically powered units shall be capable of providing at least 30 minutes of continuous suction at the required vacuum and flow levels. The portable suction unit shall be fitted with wide bore, clear, nonkinking suction tubing and rigid pharyngeal suction tip (nonmetallic) and applicable accessories and controls.

History: Cr. Register, December, 1979, No. 288, eff. 1-1-80.

Trans 157.23 Oxygen equipment and test. (1) The ambulance shall have a hospital type piped oxygen system capable of storing and supplying a minumum of 3,000 liters of medical oxygen. The main oxygen (O_2) supply shall be provided by using a single tank ("M" size cylinder). The oxygen cylinders shall be located in a storage compartment. The cylinder controls shall be accessible from inside the vehicle. The pressure gauge shall be visible from the EMT's seat or squad bench and from the site where the cylinder change is accomplished. Cylinder changing wrenches shall be furnished, chained, and clipped within the oxygen cylinder compartment. The piped oxygen system shall include, but not be limited to: a reducing valve, pressure regulator preset to 50 PSI line pressure installed at the cylinders, and nonferrous piping and low pressure hoses suitable for medical oxygen. Oxygen piping shall be concealed, and not exposed to the elements or damage, securely supported, and readily accessible for inspection and replacement. Oxygen shall be piped to selfsealing outlets. One duplex oxygen outlet station for the primary patient shall be located on the action wall recessed area and one oxygen outlet for, and at the secondary patient. The oxygen wall outlet for the primary patient shall be equipped with a plug-in flowmeter, humidifier, and delivery tube located within 40 inches of the EMT's seat. The second oxygen wall outlet will be used for quick disconnect plug-in devices not requiring humidification. Outlets shall be adequately marked and identified and

Trans 157

not interfere with the suction outlet. The entire system shall be leak tested.

(2) Space shall be provided for a portable oxygen unit. It shall be located near a patient compartment door, reachable from outside the ambulance. A portable oxygen (O_2) unit of at least 300 liter ("D" size cylinder) shall be equipped with a yoke, pressure gauge, flowmeter (not gravity dependent), delivery tube and oxygen masks. The unit shall be capable of delivering an oxygen flow of at least 15 liters per minute. Portable cylinders or kits shall be secured with quick release securing fittings. Oxygen masks (with or without bags) shall be semi-open, valveless, transparent, easy to clean and decontaminate, or shall be disposable in sizes for adults, children and infants.

(3) In addition to 3 oropharyngeal tubes (airways: adult, child, and infant) which shall be readily accessible, 2 portable, artificial ventilators (a squeeze bag-valve-mask with face holder in adult and infant models) shall be installed. Bag-valve-masks shall be capable of oxygen enrichment. Masks shall be transparent to permit rapid recognition of color change, vomiting, and breathing.

(4) The oxygen flowmeters on all oxygen systems, main supply and portable units shall be tested by the inspector to determine whether the liter flow that is set on the meter is acutally being delivered to the patient. A second flowmeter test device will be placed in series to assume the primary patient position. The oxygen will be started and set to deliver 8 liters. A flow rate that is within plus or minus 10% of the set flow is acceptable. Any flowmeter found to be operating with an error in excess of plus or minus 10% of the set flow shall be considered defective. The inspector shall order the registrant to replace any flowmeter found to be defective.

History: Cr. Register, December, 1979, No. 288, eff. 1-1-80.

Trans 157.24 Extrication equipment. (1) Every ambulance shall be equipped with a compartment containing at least 10 cubic feet of space for the storage of extrication equipment and assorted small handtools. A single pouch style carrying device or tool box shall be carried for small handtools.

(2) Unless an ambulance is accompanied by a rescue vehicle on every accident call pursuant to a written agreement with a rescue squad, the following equipment shall be carried in the equipment compartment of each ambulance:

- (a) Flares or reflectors.
- (b) Wrench (12 inch adjustable).
- (c) Screwdriver (for slot headed screws).
- (d) Screwdriver (#4 Phillips).
- (e) Hacksaw and 12 inch blades.
- (f) Pliers (10 inch locking grip).
- (g) Sledge hammer (at least 4 pounds).
- (h) Fire axe.

Doristor August 1984 No 344

(i) Wrecking bar (24 inch).

(j) Crowbar (51 inch with pinch point) or Wisconsin bar.

(k) Bolt cutter (minimum ½ inch jaw opening).

(1) Portable power jack and spreader tool (minimum 4 ton capacity).

(m) Shovel.

(n) Tin snip (double action, 8 inch minimum).

(o) One one-half inch nylon or propolene rope (at least 20 feet long) or 2 three-quarter inch manila ropes (at least 50 feet long).

(p) Hard hat and gloves.

(q) Safety goggles or face shield.

(r) Two-ton Come-A-Long.

(s) Two lights, portbable, battery operated.

(t) Two rescue pull chains, (10 feet minimum) with grab hooks.

History: Cr. Register, December, 1979, No. 288, eff. 1-1-80.

Trans 157.25 Medical and surgical equipment. (1) The ambulance shall be equipped with the following:

(a) Bite sticks (at least 3).

(b) Universal dressings, Trauma (8 inch x 30 inch) (at least 6).

(c) Sterile gauze pads (4 inches x 4 inches) (at least 25).

(d) Soft roller self-adhering bandages (Kling) (at least 12).

(e) Two rolls of adhesive tape.

(f) Two sterile burn sheets.

(g) Triangular bandage.

(h) Bandage shears.

(i) Roll of alumimum foil (18 inches x 25 feet).

(j) Two blood pressure cuffs (one adult and one child).

(k) Stethoscope.

(1) Hinged half-ring traction splint (9-inch ring/43-inch length):

1. Commercial limb supports.

2. Padded ankle hitch.

3. Traction strap.

(m) Short and long spine boards.

(n) Padded board splints (4.5 feet x 3 inches, 2 each; 3 feet x 3 inches, 2 each; 15 inches x 3 inches, 2 each). At the option of the registrant, similar splints of cardboard, plastic, wire ladder or canvas slotted lace-in con-

Register, August, 1984, No. 344

struction may be carried in place of the 3-foot and 15-inch long board splints.

(o) Inflatable splints (one set).

 (\mathbf{p}) Sterile intravenous agent, preferably in plastic bags, with administrative kits, and:

1. IV holders and hooks for intravenous fluid containers.

2. One detachable type rigid telescoping IV pole and holder that is at least 52 inches high when extended shall be provided for the style 1 cot.

3. Two rear flush type IV ceiling holders or hooks that shall be located at the side and heads of the primary patient's cot and one at the secondary patient's cot or squad bench.

 (\mathbf{q}) Compartmentalized pneumatic trouser kit, complete with carrying case, by January 1, 1984.

(r) Sterile obstetrical kit:

1. Sterile gloves.

2. Scissors.

3. Umbilical cord clamp.

4. Sterile dressings.

5. Towels.

6. Plastic bags.

(s) Poison kit:

1. Syrup of Ipecac.

2. Activated charcoal.

(t) A laryngoscope and set of blades.

(u) One adult and one child size Magill forceps.

History: Cr. Register, December, 1979, No. 288, eff. 1-1-80.

Trans 157.26 Standard mandatory miscellaneous equipment. (1) Each ambulance shall be equipped with the following:

(a) Fire extinguisher; one 2A10BC unit in a quick-release bracket, mounted in the driver/cab section or body and reachable from outside.

(b) "No Smoking Oxygen Equipped" signs; conspicuously placed in the cab and patient compartment.

History: Cr. Register, December, 1979, No. 288, eff. 1-1-80.

Poristor August 1984 No 344

245

RECOMMENDED LAMP AND REFLECTOR LOCATIONS IN ACCORDANCE WITH

TRANS 157 TYPE I

ps and reflectors may be mounted at r practicable locations provided tion and visibility requirements net. 17 - 5

NOTE

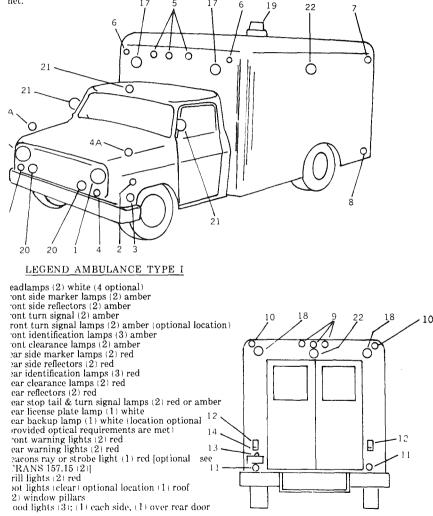


FIGURE I.

(CONVENTIONAL CAB-CHASSIS WITH MODULAR AMBULANCE BODY)

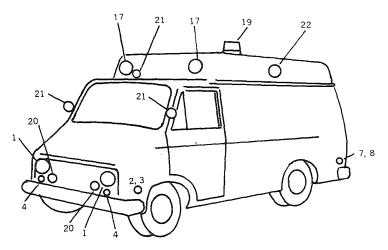
Trans 157

RECOMMENDED LAMP AND REFLECTOR LOCATIONS IN ACCORDANCE WITH

TRANS 157 TYPE II

NOTE

Lamps and reflectors may be mounted at other practicable locations provided location and visibility requirements are met.



10

 \sim

Ω

22

10

g

-11.1

LEGEND AMBULANCE TYPE II

- 1. Headlamps (2) white (4 optional) 2. Front side marker lamps (2) amber
- 3. Front side reflectors (2) amber
- 4. Front turn signal (2) amber
- 7. Rear side marker lamps (2) red
- 8. Rear side reflectors (2) red 11. Rear reflectors (2) red
- 12. Rear stop tail & turn signal lamps (2) red or amber
- 13. Rear license plate lamp (1) white
- 14. Rear backup lamp (1) white (location optional provided optical requirements are met) 11. 11, 12
- 17. Front warning lights (2) red
- 18. Rear warning lights (2) red
- 19. Beacons ray or strobe light (1) red [optional—see TRANS 157.15 (2)]
- 20. Grill lights (2) red 21. Spot lights (clear) optional location (1) roof (2) window pillars
- 22. Flood lights (3): (1) each side, (1) over rear door

FIGURE II.

13

14

(STANDARD VAN, FORWARD CONTROL, INTEGRAL CAB-BODY AMBULANCE)

DEPARTMENT OF TRANSPORTATION

247 Trans 157

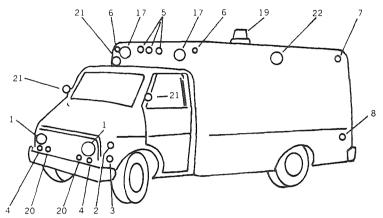
RECOMMENDED LAMP AND REFLECTOR LOCATIONS IN ACCORDANCE WITH

TRANS 157

TYPE III

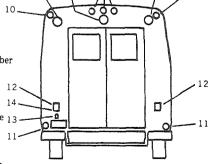
NOTE

Lamps and reflectors may be mounted at other practicable locations provided location and visibility requirements are met.



LEGEND AMBULANCE TYPE III

- 1. Headlamps (2) white (4 optional)
- 2. Front side marker lamps (2) amber
- 3. Front side reflectors (2) amber
- 4. Front turn signal (2) amber
- 5. Front identification lamps (3) amber
- 6. Front clearance lamps (2) amber
- 7. Rear side marker lamps (2) red
- 8. Rear side reflectors (2) red
- 9. Rear identification lamps (3) red
- 10. Rear clearance lamps (2) red
- 11. Rear reflectors (2) red
- 12. Rear stop tail & turn signal lamps (2) red or amber
- 13. Rear license plate lamp (1) white
- 14. Rear backup lamp (1) white (location optional provided optical requirements are met) 17. Front warning lights (2) red
- 18. Rear warning lights (2) red
- 19. Beacons ray or strobe light (1) red [optional-see 13
- TRANS 157.15 (2)] 20. Grill lights (2) red
- 21. Spot lights (clear) optional location (1) roof (2) Window pillars
- 22. Flood lights (3): (1) each side, (1) over rear door



10

18

18

22

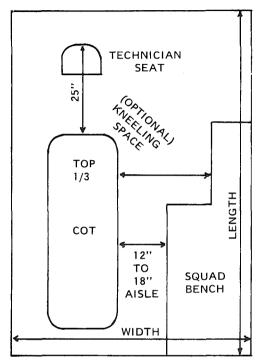
÷ .

FIGURE III

(SPECIALTY VAN, FORWARD CONTROL INTEGRAL CAB-BODY OR **CONTAINERIZED MODULAR AMBLULANCE)**

Trans 157

TRANS 157



Floor plan for measuring the patient compartment interior demensional surfaces.

FIGURE IV

